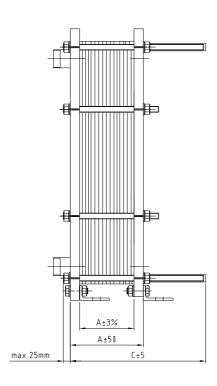
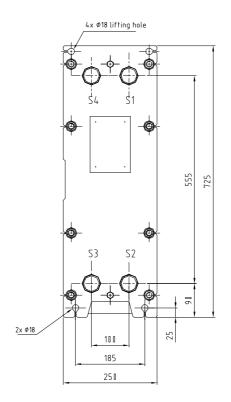


PLATE HEAT EXCHANGER GC-009PI

DIMENSIONS, MM



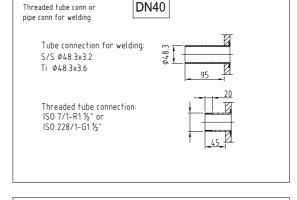


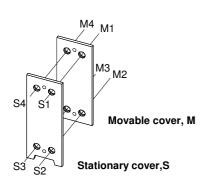
Available connections:

4x tube connections

The Plate Heat Exchanger has 4 connections as standard and should be installed with min. 300 mm space on both sides for service work.

Subject to alterations without prior notice.





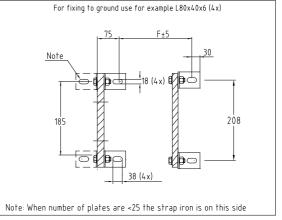






PLATE HEAT EXCHANGER GC-009PI DIMENSIONS, MM

Standard connection dimension	DN40	
Tightening bolt	M16	
No. of tightening bolts (T)	8	
Cover thickness	25 mm	
Weight of guiding bar	0,9 kg/m	
Weight of tightening bolt	2,0 kg/m	
A-dimension	3,0*n mm	
C-dimension	LG+25 mm	
F-dimension	A+25 (when number of plates are ≤25, A+150)	
Weight plate+gasket (W) SS 304/316 0,5mm	0,47 kg	
Weight Frame	85+n*W kg	

Max No of plates	LT	LG	С	F
12	120	230	255	A+25
26	180	230	255	A+25
45	325	355	380	A+150
90	500	570	595	A+150

LT = Length of tightening bolt 4,8*n + 120

LG = Length of guiding bar 4,8*n + 35

n = number of plates

1) The guiding bar is not dimensioned for more plates.

Total max no. of plates		
SS 304/316 0,5 mm	90 ¹⁾	

All data is based on plates with material SS 304/316 and thickness 0,5 mm.